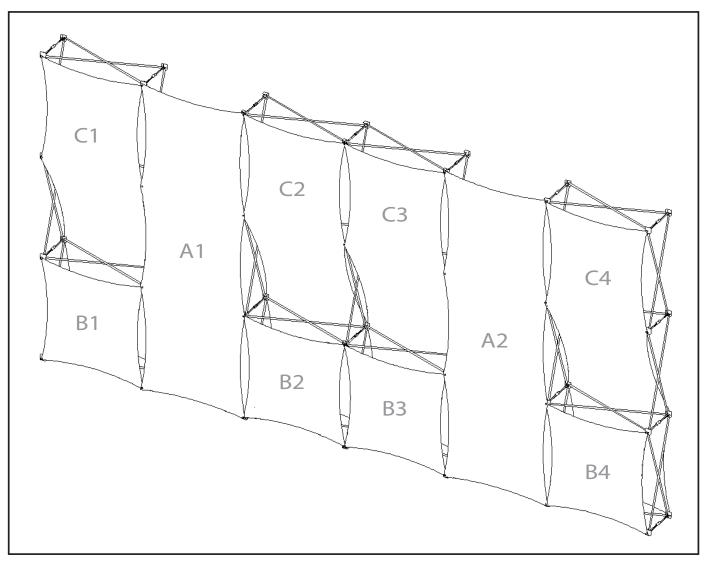
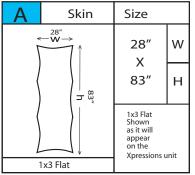
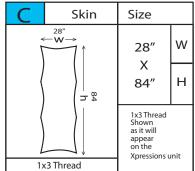
## xpressions (:)) IEX

### XPR\_CONNEX\_POWER PLAY2

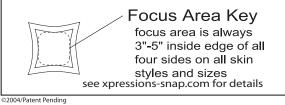





В	Skin	Size	
28″		28″	w
		Х	<u> </u>
	28"	28″	Н
		1x1 Flat Front Shown as it will appear on the Xpressions unit	
1x1 Flat Front			




It is recommended that all text and borders be 2" from the finish size





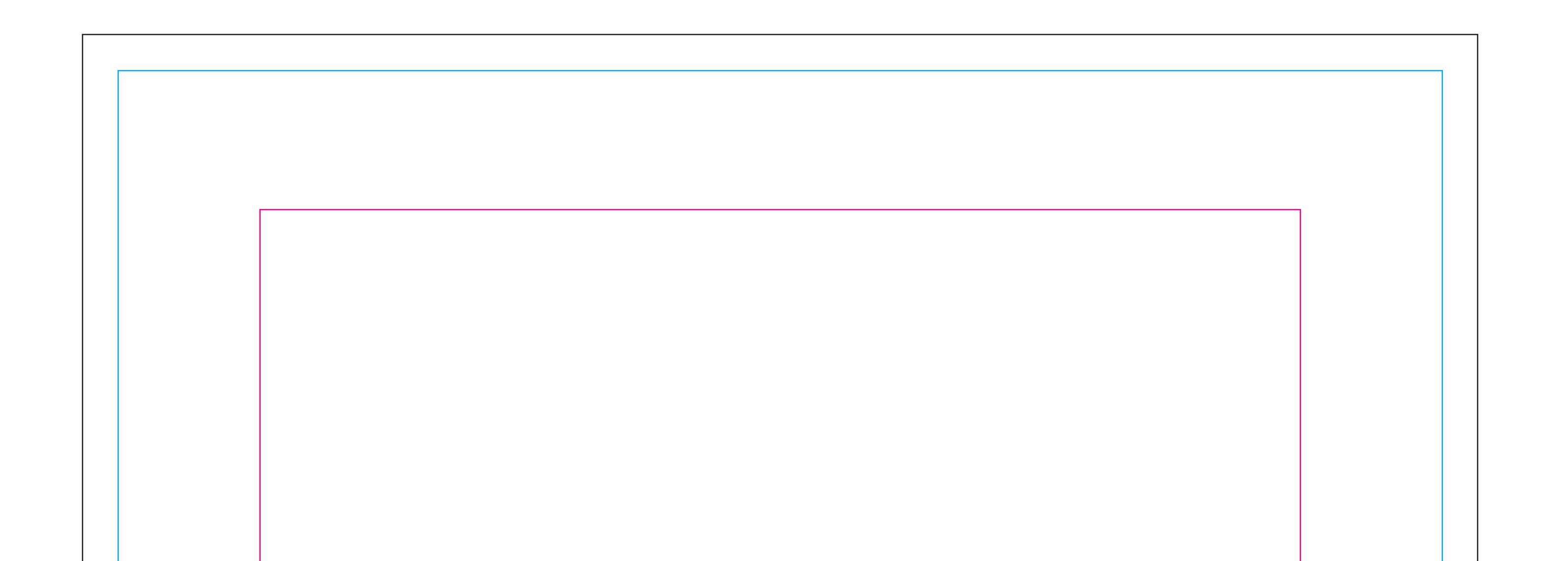
# 1x3 Flat (Template at full size)




# **SKIN A1-2**

Print Size: 29.5"w x 84.5"h Final Size: 28"w x 83"h X-FACTOR (Live Area) Shown: 3" in on all sides

X-FACTOR: 3-5" in on all sides. 3" in allows for moderate amount of distortion, while 5" eliminates distortion almost altogether. If NO distortion is the desired result, please contact your Graphic Support Representative. Consult http://www.visproducts.com for comprehensive file prep and set up guides.




1x1 Flat Front (Template at full size)




Print Size: 29.5"w x 29.5"h Final Size: 28"w x 28"h X-FACTOR (Live Area) Shown: 3" in on all sides

**X-FACTOR**: 3-5" in on all sides. 3" in allows for moderate amount of distortion, while 5" eliminates distortion almost altogether. If NO distortion is the desired result, please contact your Graphic Support Representative. Consult http://www.visproducts.com for comprehensive file prep and set up guides.



## 1x3 Thread (Template at full size)





Print Size: 29.5"w x 85.5"h Final Size: 28"w x 84"h X-FACTOR (Live Area) Shown: 3" in on all sides

X-FACTOR: 3-5" in on all sides. 3" in allows for moderate amount of distortion, while 5" eliminates distortion almost altogether. If NO distortion is the desired result, please contact your Graphic Support Representative. Consult http://www.visproducts.com for comprehensive file prep and set up guides.